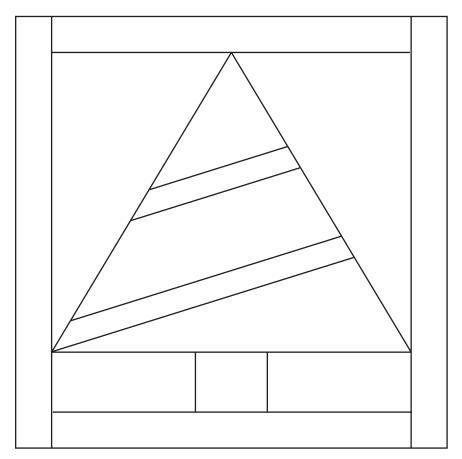
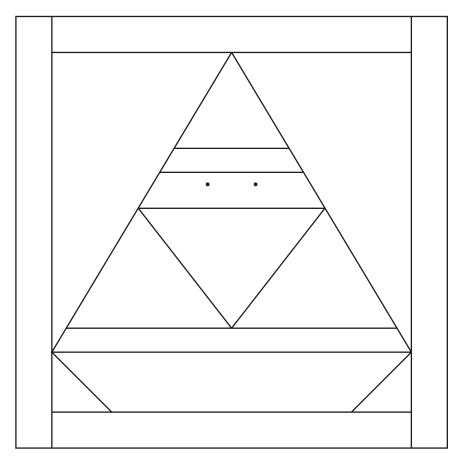


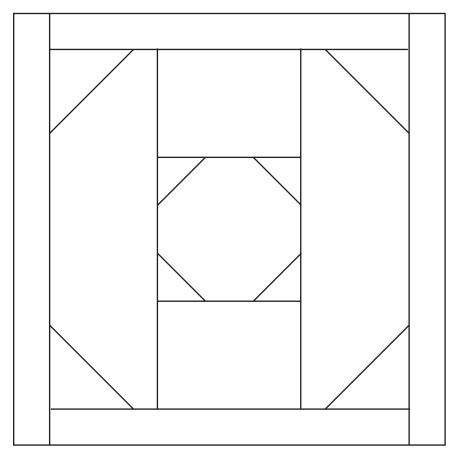
Paper-pieced Holiday Coasters, page 73



Paper-pieced Holiday Coasters, page 73



Paper-pieced Holiday Coasters, page 73



Paper-pieced Holiday Coasters, page 73

Index

| A | н | Q |
|--|--------------------------------------|--|
| Accessories, sewing machine, 10-11 | Hand quilting, 41 | Quilting hoop, 41, 169 |
| Adjusting sewing machine | Hanging quilts, 167 | Quilting techniques, basic, 40-43 |
| tension, 16-17 | Holiday coasters, 73-79 | |
| Appliqué, 51, 57, 168 | Hook and loop tape, 135 | R |
| Appliquéd 1-55 | Hot pad, appliqué, 51-55 | Rail-fence wall hanging, 117-121 |
| Appliquéd 7-33 Appliquéd zipper bag, 57-63 | How to use this book, 4-5 | Rotary cutter and mat, 21, 30–35 |
| patterns for, 170 | , | S |
| | K | Sashing, 95, 103, 111 140, 155, 169 |
| В | Knots, 41, 59 | Seam allowances, 18, 169 |
| Baby quilt, star sashing, 155-159 | L | Seams, 18-19, 169 |
| Balancing tension, 16 | Lap quilt, flannel, 111-115 | Selvages, 25, 33, 169 |
| Basting, 36 | Lath, for hanging quilt, 167 | Sewing machine, 8-17 |
| with glue, 53 | Layering and basting, 36-39 | accessories for, 10-11 |
| Batting, 30-31 | Lengthwise grain, 25, 168 | adjusting tension, 17 |
| for arranging quilt pieces, 158 | Lined to the edge, 147, 168 | balancing tension, 16 |
| Bias, 25, 168 | Loft, 31, 168 | bobbins, 11–13 |
| Binding, 44 | Log cabin sewing machine cover, | cover, 123–129 |
| Blanket, doll, 147-153 | 123-129 | inserting needle, 12 |
| Bobbins, 11 | 123-129 | |
| winding, 13 | M | parts, 8-13 |
| Bow ties wall hanging, 161-167 | Machine quilting, 42-43 | presser feet, 11 |
| | Marking tools, 21 | threading, 14-15 |
| C | Mat for cutting, 21, 32 | winding bobbin, 13 |
| Chainstitching, 123, 140, 149, 165, 168 | Measuring, 21 | Sleeve, for hanging quilts, 167 |
| Channel quilting, 43 | Muslin, 25, 169 | Slipstitching, 62, 76, 85, 115 |
| Checkerboard placemats, 87-93 | M | Squares, connecting, 99 |
| Christmas stocking, 65-71 | N | Star sashing baby quilt, 155-159 |
| Churn dash wall hanging, 139-145 | Napkins, how to sew, 92 | Stitching diagonally, 101 |
| Coasters, holiday, 73-79 | Needles, | Stitch-in-the-ditch quilting, 43, 169 |
| patterns for, 172–173 | for hand quilting, 22 | Stocking, Christmas, 65-71 |
| Color value tester, 29, 109 | sewing machine, 10, 12 | pattern for, 171 |
| Connecting squares, 99 | Nine-patch pillow, 81-85 | Strip piecing, 111, 117, 169 |
| Crosswise grain, 25, 168 | 0 | Supplies, quilting, 20-23 |
| Cutting fabrics, 32-35 | Ohio star flange pillow, 131-137 | т |
| tools for, 20-21, 32 | Outline quilting, 43 | Table runner, pieced sashing, 103-109 |
| D | P | Table topper, double nine-patch, |
| Doll blanket, 147-153 | | 95-101 |
| Double-fold hem, 168 | Paper-pieced holiday coasters, 73-79 | Temporary fabric adhesive, 61, 67, 76, |
| | patterns for, 172–175 Patterns, | 150, 169 |
| E | for apple and leaf for zippered | Tension, adjusting and |
| Edgestitching, 135 | bag, 170 | balancing, 16-17 |
| F | for Christmas stocking, 171 | Thimble, 41 |
| Fabric, 25-29 | for holiday coasters, 172–175 | Thread jam, 19 |
| backing, 27 | - | Thread, types, 22 |
| markers, 69 | Pieced sashing table runners, | Threading sewing machine, 14-15 |
| preparing, 27 | 103-109 Dillow | Tools, for quilting, 20–21 |
| straightening, 33 | Pillow, doll bed, 153 | |
| Fat quarters, 103, 168 | • | V |
| Finger pressing, 67, 74 | Ohio star flange, 131-137 | Value tester, for color, 29, 109 |
| Flange pillow, 131-137 | nine-patch, 81-85 | W |
| Flannel lap quilt, 111-115 | Pins, 22 | Wall hanging, |
| Flying geese doll blanket, 147-153 | inserting and removing, 47 | bow ties, 161-167 |
| | Pivot, 175 | churn dash, 139–145 |
| G | Placemats, checkerboard, 87-93 | rail-fence, 117-121 |
| Glossary, 168 | Presser feet, 11 | Winding bobbins, 13 |
| Glue-baste, 53 | Pressing equipment and | |
| Glue stick, 53, 168 | techniques, 23, 169 | Z |
| Grainlines, 23, 25, 67, 168 | | Zigzag stitch, 129, 169 |
| | | Zipper, inserting, 61 |
| | | Zippered bag, 57-63 |